

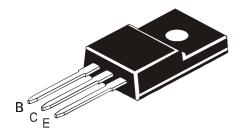




An ISO/TS 16949, ISO 9001 and ISO 14001 Certified Company

NPN SILICON PLANAR DALINGTON POWER TRANSISTORS

CFD1275, CFD1275A



TO-220FP Fully Isolated Plastic Package

Complementary CFB949, CFB949A

ABSOLUTE MAXIMUM RATINGS (T_a=25°C)

ABOOLOTE MAXIMOM NATINGO (1a=23 0)				
DESCRIPTION	SYMBOL	CFD1275	CFD1275A	UNIT
Collector Base Voltage	V_{CBO}	60	80	V
Collector Emitter Voltage	V_{CEO}	60	80	V
Emitter Base Voltage	V_{EBO}	5		V
RMS Isolation Voltage (for 1sec, R.H.	** V _{ISOL} (a)	3500		V_{RMS}
<30%, T _a = 25°C)	(b)	1500		V_{RMS}
Collector Current Peak	I _{CP}	4		Α
Collector Current	I _C	2		А
Collector Power Dissipation @T _c =25°C	P _C	35		W
@T _a =25°C		2		W
Junction Temperature	T _j	150		°C
Storage Temperature Range	T _{stg}	- 55 to +150		°C

^{**} RMS Isolation Voltage: (a) 3500 V_{RMS} with Package in Clip Mounting Position (b) 1500 V_{RMS} with Package in Screw Mounting Position (for 1sec, R.H.<30%, T_a=25°C; Pulse Test: Pulse Width ≤300ms, Duty Cycle≤2%)

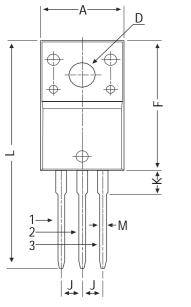
ELECTRICAL CHARACTERISTICS (T_a=25°C unless specified otherwise)

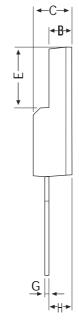
DESCRIPTION	SYMBOL	TEST CONDITION	MIN	TYP	MAX	UNIT
Collector Cut Off Current	Сво	$V_{CB} = 60 \text{V}, I_{E} = 0, \text{ CFD1275}$			1.0	mΑ
		$V_{CB} = 80V, I_{E} = 0, CFD1275A$			1.0	mΑ
Collector Cut Off Current	CEO	$V_{CE} = 30V, I_{B} = 0, CFD1275$			2.0	mΑ
		$V_{CE} = 40V, I_{B} = 0, CFD1275A$			2.0	mΑ
Emitter Cut Off Current	Ево	$V_{EB} = 5V, I_{C} = 0$			2.0	mΑ
Collector Emitter Voltage	V_{CEO}	$I_C=30$ mA, $I_B=0$				
		CFD1275	60			V
		CFD1275A	80			V
DC Current Gain	h _{FE}	$V_{CE} = 4V, I_{C} = 1A$	1000			
	*h _{FE}	$V_{CE} = 4V, I_{C} = 2A$	1000		10000	
Collector Emitter Saturation Voltage	V _{CE(sat)}	$I_C = 2A$, $I_B = 8mA$			2.5	V
Base Emitter On Voltage	V_{BE}	$V_{CE} = 4V, I_{C} = 2A$			2.8	V
Turn On Time	t _{on}			0.5		μs
Storage Time	t _{stg}	$I_C = 2A$, $I_{B1} = -I_{B2} = 8mA$		4.0		μs
Fall Time	t _r			1.0	·	μs

*h_{FE} Classification R : 1000 - 2500 Q : 2000 - 5000 P : 4000 - 10000

TO-220FP Fully Isolated Plastic Package

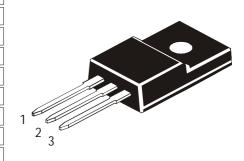
TO-220FP Fully Isolated Plastic Package





DIM	MIN	MAX				
А	9.96	10.36				
В	2.60	3.00				
С	4.50	4.90				
D	3.10	3.30				
E	7.90	8.20				
F	16.87	17.27				
G	0.45	0.50				
Н	2.56	2.96				
J	2.34	2.74				
K	_	3.08				
L	_	30.05				
M	— 0.80					
All diminsions in mm						

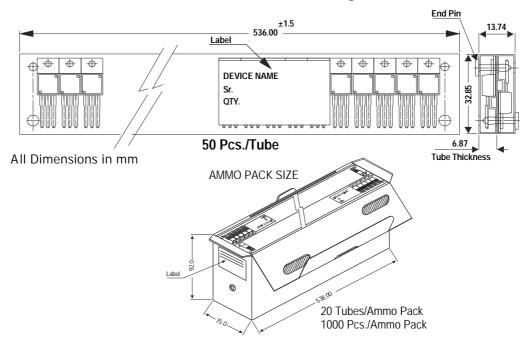




Pin Configuration

- 1. Base
- 2. Collector
- 3. Emitter

TO-220 FP Tube Packing



Packing Detail

PACKAGE	STANDARD PACK		INNER CARTON BOX		OUTER CARTON BOX		
	Details	Net Weight/Qty	Size	Qty	Size	Oty	Gr Wt
TO-220FP	200 pcs/polybag	396 gm/200 pcs	3" x 7.5" x 7.5"	1K	17" x 15" x 13.5"	16K	36 kgs
	50 pcs/tube	135 gm/50 pcs	3.5" x 3.7" x 21.5"	1K	19" x 19" x 19"	10K	28 kgs

TO-220FP Fully Isolated Plastic Package

Disclaimer

The product information and the selection guides facilitate selection of the CDIL's Discrete Semiconductor Device(s) best suited for application in your product(s) as per your requirement. It is recommended that you completely review our Data Sheet(s) so as to confirm that the Device(s) meet functionality parameters for your application. The information furnished in the Data Sheet and on the CDIL Web Site/CD are believed to be accurate and reliable. CDIL however, does not assume responsibility for inaccuracies or incomplete information. Furthermore, CDIL does not assume liability whatsoever, arising out of the application or use of any CDIL product; neither does it convey any license under its patent rights nor rights of others. These products are not designed for use in life saving/support appliances or systems. CDIL customers selling these products (either as individual Discrete Semiconductor Devices or incorporated in their end products), in any life saving/support appliances or systems or applications do so at their own risk and CDIL will not be responsible for any damages resulting from such sale(s).

CDIL strives for continuous improvement and reserves the right to change the specifications of its products without prior notice.



CDIL is a registered Trademark of Continental Device India Limited

C-120 Naraina Industrial Area, New Delhi 110 028, India. Telephone + 91-11-2579 6150, 5141 1112 Fax + 91-11-2579 5290, 5141 1119 email@cdil.com www.cdilsemi.com

CFD1275_1275ARev190302E