2SC5139

Silicon NPN Epitaxial

HITACHI

ADE-208-226 1st. Edition

Application

VHF / UHF wide band amplifier

Features

- High gain bandwidth product $f_T = 11 \; \text{GHz typ} \label{eq:fT}$
- High gain, low noise figure
 PG = 15 dB typ, NF = 1.1 dB typ at f = 900 MHz

Outline

SMPAK



- 1. Emitter
- 2.Base
- 3. Collector



2SC5139

Absolute Maximum Ratings ($Ta = 25^{\circ}C$)

Item	Symbol	Ratings	Unit
Collector to base voltage	V_{CBO}	15	V
Collector to emitter voltage	V _{CEO}	8	V
Emitter to base voltage	V_{EBO}	1.5	V
Collector current	I _c	50	mA
Collector power dissipation	P _c	80	mW
Junction temperature	Tj	150	°C
Storage temperature	Tstg	-55 to +150	°C

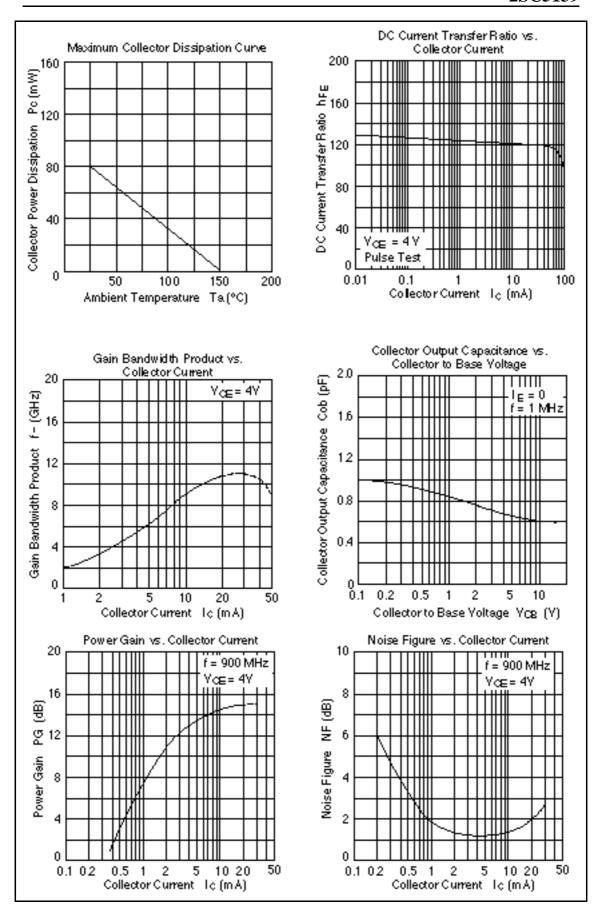
Note: Marking is "YZ-".

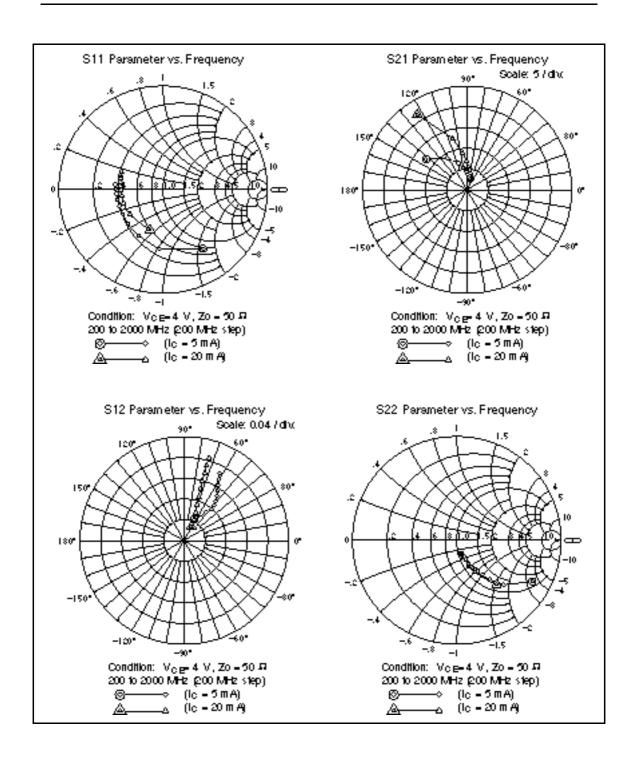
Attention: This device is very sensitive to electro static discharge.

It is recommended to adopt appropriate cautions when handling this transistor.

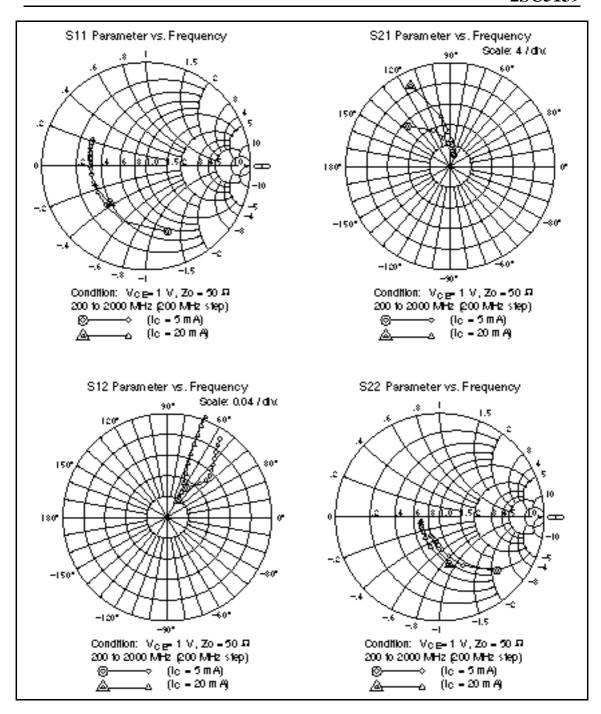
Electrical Characteristics ($Ta = 25^{\circ}C$)

Item	Symbol	Min	Тур	Max	Unit	Test conditions
Collector to base breakdown boltage	$V_{(BR)CBO}$	15	_	_	V	$I_{c} = 10 \ \mu A, \ I_{E} = 0$
Collector cutoff current	I _{CBO}	_	_	1	μΑ	$V_{CB} = 12 \text{ V}, I_{E} = 0$
	I _{CEO}	_	_	1	mA	$V_{CE} = 8 \text{ V}, R_{BE} =$
Emitter cutoff current	I _{EBO}	_	_	10	μΑ	$V_{EB} = 1.5 \text{ V}, I_{C} = 0$
DC current transfer ratio	h _{FE}	50	120	250		$V_{CE} = 4 \text{ V}, I_{C} = 20 \text{ mA}$
Collector output capacitance	Cob	_	0.65	1.15	pF	$V_{CB} = 5 \text{ V}, I_{E} = 0,$ f = 1 MHz
Gain bandwidth product	f _T	8	11	_	GHz	$V_{CE} = 4 \text{ V}, I_{C} = 20 \text{ mA}$
Power gain	PG	11.5	15	_	dB	$V_{CE} = 4 \text{ V}, I_{C} = 20 \text{ mA},$ f = 900 MHz
Noise figure	NF	_	1.1	2.0	dB	$V_{CE} = 4 \text{ V}, I_{C} = 5 \text{ mA},$ f = 900 MHz





2SC5139



When using this document, keep the following in mind:

- 1. This document may, wholly or partially, be subject to change without notice.
- 2. All rights are reserved: No one is permitted to reproduce or duplicate, in any form, the whole or part of this document without Hitachi's permission.
- 3. Hitachi will not be held responsible for any damage to the user that may result from accidents or any other reasons during operation of the user's unit according to this document.
- 4. Circuitry and other examples described herein are meant merely to indicate the characteristics and performance of Hitachi's semiconductor products. Hitachi assumes no responsibility for any intellectual property claims or other problems that may result from applications based on the examples described herein.
- 5. No license is granted by implication or otherwise under any patents or other rights of any third party or Hitachi, Ltd.
- 6. MEDICAL APPLICATIONS: Hitachi's products are not authorized for use in MEDICAL APPLICATIONS without the written consent of the appropriate officer of Hitachi's sales company. Such use includes, but is not limited to, use in life support systems. Buyers of Hitachi's products are requested to notify the relevant Hitachi sales offices when planning to use the products in MEDICAL APPLICATIONS.

HITACHI

Hitachi, Ltd.
Semiconductor & IC Div.
Nippon Bidg., 2-6-2, Ohte-macki, Chiyoda-ku, Tokiyo 100, Japan Tat Tokiyo (03, 3270-2111 Fax: (03, 3270-5109

For further in formellion write to:
Hitechi Americe, Ltd.
Semiconductor & IC Div.
2000 Sierre Point Perkwey
Briebene, CA. 94005-4835
U.S.A.
Tay A45-580-8800

Tet +15-589-8300 Fax +15-583-4207 Hischi Burope GmbH
Bedronic Components Group
Continental Burope
Dornicher Straße 3
D-85622 Feldkirchen
München
Tet 089-9 94 80-0
Fex: 089-9 29 30 00

Hitschi Burope Ltd.
Bedronic Components Div.
Northern Burope Hesidquerters
Whitebrook Ferk
Lower Cook ham Road
Maidenheed
Berkshire SL68YA
Urited Kingdom
Tet 0628-885000
Fex 0628-778222

Hitechi Aeie Pte, Ltd 45 Collyer Quey \$20-00 Hitechi Tower Snappore 0404 Tet 535-2400 Fex: 535-4533

Hitachi Asia (Hong Kong) Ltd. Unit 705, North Towar, World Finance Centre, Herbour City, Centon Road Taim She Taul, Kowloon Hong Kong Tet 27350218 Fax: 27306074